





STONE SERIES


California Stone -- New motor with hydraulic self-adjusting valves. Brembo Gold Series brakes. This hot, entry-level California is available in four matte colors: Black, Grey, Orange and White, as well as three new color choices: Gloss Black, Gloss Red and Gloss Silver.

California Stone Chrome -- A polished chrome tank set off by a gloss black frame, fenders and side covers make owning this bike a bold statement. New motor with hydraulic self-adjusting valves. Brembo Gold Series brakes.

California Stone Touring -- Meet the most comfortable long-distance horse in the Stone stable, complete with windscreen and color-matched hard saddlebags. New motor with hydraulic self-adjusting valves. Brembo Gold Series brakes. Available in Gloss Black, Gloss Silver Grey.















Model Engine Type Bore/Stroke Displacement Compression Valves Ignition Fuel System

Gearbox Chassis

Front Suspension Rear Suspension

Front Brake Rear Brake Front Wheel/Tire Rear Wheel/Tire Seat Height Wheelbase Dry Weight Fuel Capacity California Stone Series
4-stroke 90º V-twin
92x80mm
1064cc
9.8:1
Hydraulic self-adjusting
Electronic
Magneti Marelli
multipoint injection
5 speed
Steel detachable
duplex cradle
Marzocchi telescopic fork
Swing arm with two
adjustable shocks
Brembo single disc
Brembo single disc
2.5"x18"-110/90 VB18"
3.5"x17"-140/80 VB17"
30 in.
61.4 in.
542 lbs.
5 gals.







CALIFORNIA SPECIAL SERIES

California Special -- Moto Guzzi's base model Power Cruiser. Integral braking system. New motor with hydraulic self-adjusting valves. Brembo Gold Series brakes. Available in Red and Black or Gold and Black.

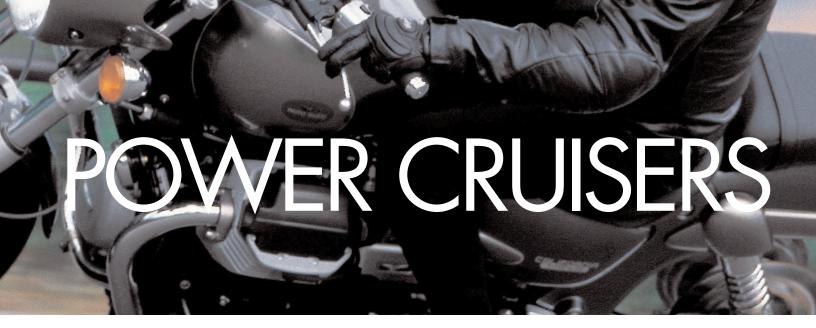
California Aluminum -- A custom matte luminescent aluminum finish makes this Performance Cruiser the center of attention at every stop. New motor with hydraulic selfadjusting valves. Brembo Gold Series brakes. Integral braking system.

California Titanium -- An easy-riding, dynamite Performance Cruiser in the ultimate titanuim gloss metallic finish. Sport fairing. New motor with hydraulic self-adjusting valves. Brembo Gold Series brakes. Integral braking system.















Model Engine Type Bore/Stroke Displacement Compression Valves Ignition Fuel System

Gearbox Chassis

Front Suspension Rear Suspension

Front Brake
Rear Brake
Front Wheel/Tire
Rear Wheel/Tire
Seat Height
Wheelbase
Dry Weight
Fuel Capacity

California Special Series 4-stroke 90º V-twin 92x80mm 1064cc 9.8:1 Hydraulic self-adjusting Electronic Magneti Marelli multipoint injection 5 speed Steel Steel detachable duplex cradle Marzocchi telescopic fork Swing arm with two adjustable shocks Brembo double disc Brembo single disc 2.5"x18"-110/90 VB18" 3.5"x17"-140/80 VB17" 30 in. 61.4 in. 553 lbs.



5 gals.





CALIFORNIA EV SERIES

California EV -- This long distance cruiser is the culmination of custom touring with roadster performance and styling. New motor with hydraulic self-adjusting valves. Brembo Gold Series brakes. Integral braking system. Available in Black and Chrome, Red and Black, Blue and Chrome.

California EV Touring -- The flagship of the EV series. Distinctively decked out with a rider's dream list of standard accessories, including an aerodynamic color-matched fairing and lowers, plus color-matched hard saddlebags, heated hand grips and a 12V accessory plug.New motor with hydraulic self-adjusting valves. Brembo Gold Series brakes. Integral braking system. Available in Black and Chrome, Red and Black, Blue and Chrome.













Model Engine Type Bore/Stroke Displacement Compression Valves Ignition Fuel System

Gearbox Chassis


Front Suspension

Rear Suspension

Front Brake Rear Brake Wheels Front Wheel/Tire Rear Wheel/Tire Seat Height Wheelbase **Dry Weight**

Fuel Capacity

California EV Series 4-stroke 90º V-twin 92x80mm 1064cc 9.8:1 Hydraulic self-adjusting Electronic Magneti Marelli multipoint injection multipoint injection
5 speed
Steel Steel detachable
duplex cradle
Marzocchi adjustable
telescopic fork
Swing arm with two
adjustable shocks
Brembo double disc Brembo double disc Brembo single disc Behr spoked steel rims 2.5"x18"-110/90 VB18" 4"x17"-150/70 VB17" 31 in. 61.4 in.



EV-553 lbs.

5 gals.

EV Touring-573 lbs.





V11 SPORT SERIES

V11 Naked-- The dream bike for the sport rider that pushes it to the limits. The latest 90° V-Twin with added crossover pipe and increased compression ratio to 9.8:1. Brembo Gold Series brakes and 180/85 17" rear tire. Available in Red and Grey, Silver and Grey, Green and Grey and the latest two colors: Gloss Red and Gloss Black.

V11 Ballabio -- Named after the Italian Hillclimb Speed Championship, Moto Guzzi introduces the V11 Sport Ballabio. Higher mounted handle bars for a more relaxed riding position. The latest 90° V-Twin with added crossover pipe and increased compression ratio to 9.8:1. Brembo Gold Series brakes. 180/55 17" rear tire. Available in Gloss Red and Gloss Black.

V11 Cafe Sport -- Cafe styling with a higher mounted handle bars for a more relaxed riding position. The latest 90° V-Twin with added crossover pipe and increased compression ratio to 9.8:1. Brembo Gold Series brakes, Ohlins suspension, carbon fiber sidecovers, front fender and starter motor cover. Available in Bronze Black Gold.















Model Engine Type Bore/Stroke Displacement Compression Ignition Fuel System Gearbox Chassis **Front Suspension**

V11 Sport Series 4-stroke 90º V-twin 92x80mm 1064cc 9.8:1 Electronic Indirect multipoint injection 6 speed

Monobeam steel

V11 Naked, V11 Ballabio-Marzocchi upside-down adjustable fork

V11 Cafe Sport-Ohlins

adjustable

Rear Suspension V11 Naked, V11 Ballabio-Sachs Boge adjustable V11 Cafe Sport-Ohlins adjustable

Front Brake Rear Brake Wheels Front Wheel/Tire Rear Wheel/Tire Seat Height Wheelbase Dry Weight Fuel Capacity

Brembo Dual disc Brembo Single disc Brembo spoke light alloy 3.5"x17"-120/70 17" 5.5"x17"-180/55 17" 31.4 in. 58.6 in.

487 lbs. 5.4 gals.







V11 LE MANS SERIES

V11 Le Mans -- The latest 90° V-Twin with added crossoverpipe and increased compression ratio to 9.8:1. Brembo Gold Series brakes, 180/55 17" rear tire, improved power and torque make this the most powerful version of this direct descendent of the original Guzzi 850 and 1000 Le Mans bikes that once dominated endurance racing. Available in Gloss Red, Gloss Black.

V11 Le Mans Rosso Corsa -- The flagship of the V11 Series. Admire the checkered-flag motif in the traditional Guzzi red tank-the only thing subtle about this muscle machine. The latest 90° V-Twin with added crossover pipe and increased compression ratio to 9.8:1. Brembo Gold Series brakes and Ohlins suspension.













Model **Engine Type** Bore/Stroke Displacement Compression Ignition Fuel System Gearbox Chassis

Front Suspension

Rear Suspension

Front Brake Rear Brake Wheels Front Wheel/Tire Rear Wheel/Tire Seat Height Wheelbase **Dry Weight Fuel Capacity**

V11 Le Mans Series 4-stroke 90º V-twin 92x80mm 1064cc 9.8:1 Electronic

Indirect multipoint injection 6 speed

Monobeam steel

V11 Le Mans-Marzocchi upside-down adjustable fork V11 Le Mans Rósso Corsa-Ohlins adjustable

V11 Le Mans-Sachs Boge adjustable

V11 Le Mans Rosso Corsa-Ohlins adjustable Brembo Dual disc Brembo Single disc Brembo spoke light alloy 3.5"x17"-120/70 17" 5.5"x17"-180/55 17"

31.4 in. 58.6 in. 498 lbs. 5.4 gals.









Model Engine Type Bore/Stroke Displacement Compression Ignition Fuel System

Gearbox Chassis Front Suspension Rear Suspension

Front Brake
Rear Brake
Front Wheel/Tire
Rear Wheel/Tire
Seat Height
Wheelbase
Dry Weight
Fuel Capacity

Breva V 750 I.E. 4-stroke 90° V-twin 80x74mm 744cc 9.6:1 Electronic Weber-Marelli

Weber-Marelli electronic injection 5 speed

5 speed Steel Marzocchi telescopic fork

Swing arm with two adjustable shocks Brembo single disc Brembo single disc 3"x17"-110/70 17" 3.5"x17"-130/80 17"

31 in. 57 in. 401 lbs. 4.5 gals.



Moto Guzzi North America

109 Smoke Hill Lane, Suite 190 Woodstock, GA 30188 678-238-0902 www.motoguzzi-us.com

